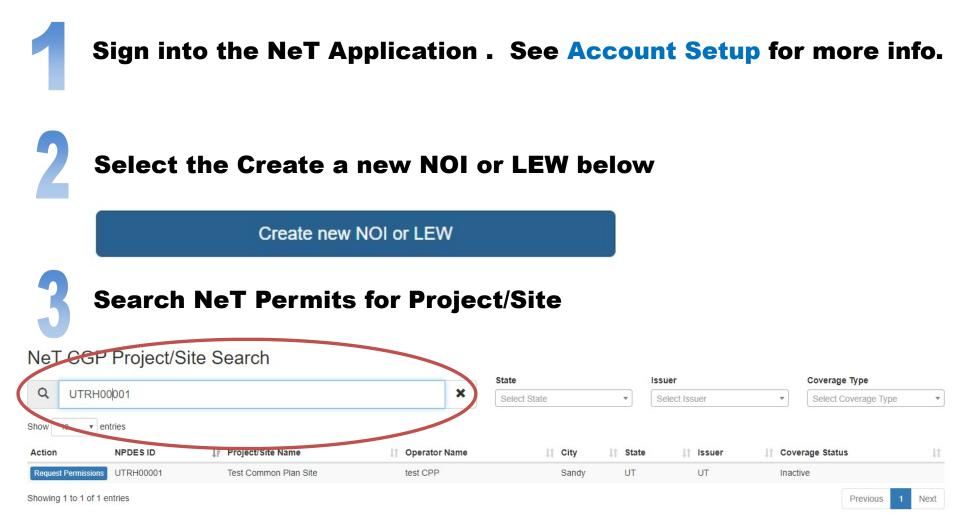


How to Create a New Permit

in NeT CGP



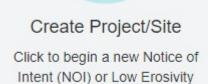


Review Permit List to verify an ACTIVE permit does not already exist at this site. If a site already exists, See Request Permissions for an Existing Permit for more info.

NeT CGP Project/Site Search

			State		Issuer		Coverage Type	erage Type	
Q UTRH00001		×	Select State		Select Issuer		Select Coverage Type		
Show 10 • entries									
Action NPDES ID	↓F Project/Site Name	11 Operator Name	↓† City	1 State	↓† Issuer	11 Cover	age Status	11	
Request Permissions UTRH00001	Test Common Plan Site	test CPP	Sandy	UT	UT	Inactiv	e		

## Select Create Project/Site on the left sidebar screen.

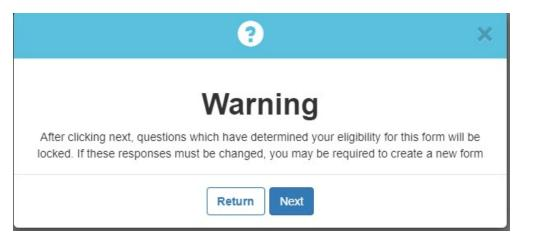


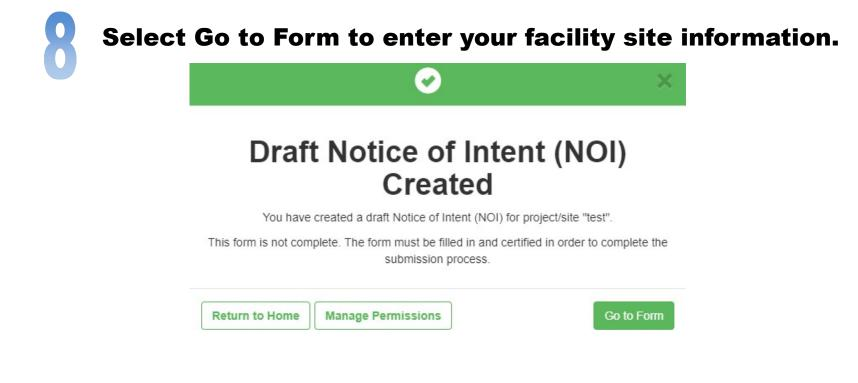
Waiver (LEW) form

Create Project/Site

Complete the Eligibility Questions and select which form you would like to submit.

Construction General Permit (CGP) Notice of Intent (NOI) Common Plan of Development (CPP) Permit Notice of Intent (NOI) Low Erosivity Waiver (LEW) Select Next to create the form you selected. The information entered for Eligibility cannot be changed after this step.





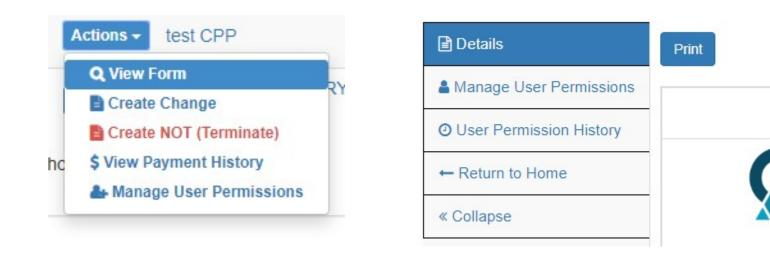


- Certify Form
- Flag for certification
- No action at this time





**Under the Action Menu, Select the View Form and Print button to** generate a printable PDF document.





You will be sent a notification email when your permit is